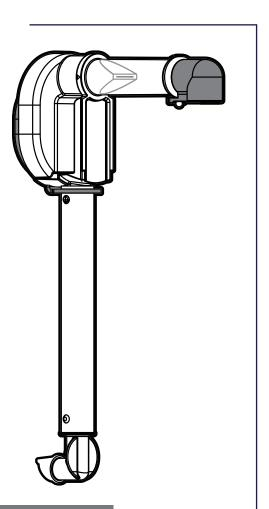


Server Express® Pumps

MODELS 07794 & 100264

Used with pouches up to 1½ gallons with 16mm fitments.





Thank You

...for purchasing our Server Express® Pump.
Express™ pouched condiment systems are sealed and sanitary, achieve excellent evacuation and have only a few parts for easy clean-up.

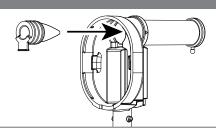
SIMPLIFY CONDIMENT MANAGEMENT— GO POUCHED

<u>ASSEMBLY</u>

WASH ALL PARTS PROPERLY BEFORE USE. See page 3.

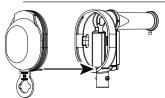
1 INSERT PINCH VALVE into pump housing.

TIP: Squeeze the pinch valve open before installation to ensure it isn't stuck shut.



2 INSTALL DOME

Press dome into housing fully. Ensure valve flap covers bottom opening.

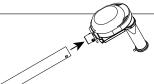


Wrap loop around lower opening to secure dome.



3 INSTALL TUBE

Lubricate with a small amount of clean water. Rotate and position until both pegs on housing fit into holes on tube.

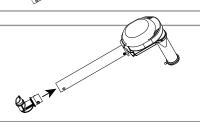


4 INSERT CONNECTOR

Lubricate with a small amount of clean water.

Rotate and position until both pegs on connector fit into holes on tube.

Connector must point away from end of discharge tube.

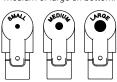


5 SELECT DISCHARGE FITTING

CONSISTENCY OF WHAT YOU DISPENSE

SUGGESTED FITTING SIZE

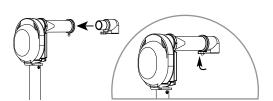
Fittings are marked small, medium or large on bottom.



6 INSERT DISCHARGE FITTING

into pump housing discharge tube.

Place loop of fitting around peg on end of discharge tube to secure.



SAFETY

According to food and safety regulations, most foods must be stored and/or served at certain temperatures or they could become hazardous. Check with local food and safety regulators for specific guidelines. Server Products, Inc. cannot be responsible for the serving of potentially hazardous product.

IMPORTANT

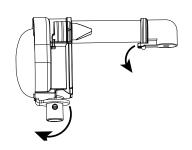
Clean, rinse, sanitize, and dry parts daily or regularly to comply with local sanitization requirements.

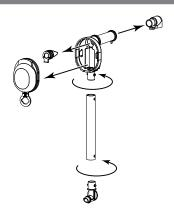


NSF International lists this pump as: "Not acceptable for dispensing potentially hazardous foods."



DISASSEMBLY





CLEANING

FLUSH & RINSE

all pump surfaces with hot water.
Place lower end of pump into container
of hot water and operate pump until all
remaining product is expelled and only hot
water is discharged.

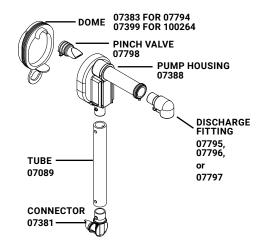
- 2 DISASSEMBLE & CLEAN
 all washable parts with soap and hot water.
 Use brush to clean any confined areas.
- **3 RINSE** fully with clear water.
- 4 SANITIZE
 all parts according to local sanitization
 requirements. All parts in contact with food
 must be sanitized.
 - 5 AIR DRY all parts fully.



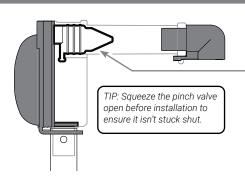
- · Dishwasher safe
- Do not use abrasive, caustic or ammonia based cleansers.
- Do not use cleansing agents with high concentrations of acid, alkaline or chlorine.
- Do not use metal scrapers or cleaning pads that could scratch surfaces.

MODELS 07794 & 100264

PART	QTY	DESCRIPTION
07383	1	PUMP DOME, BLACK (FOR 07794)
07399	1	PUMP DOME, BLUE (FOR 100264)
07798	1	LARGE PINCH VALVE
07388	1	PUMP HOUSING
07089	1	7" TUBE
07381	1	CONNECTOR, 16MM
07795	1	DISCHARGE FITTING, .156, SM.
07796	1	DISCHARGE FITTING, .256, MED.
07797	1	DISCHARGE FITTING, .394, LG.



TROUBLESHOOTING



SERVER PRODUCTS LIMITED WARRANTY

2 YEAR WARRANTY

This Server product is backed by a two-year limited warranty against defects in materials and workmanship. See <u>Server-Products.com</u> for details.

DIFFICULT TO ATTACH PARTS?

· Wet parts with clean water to help fit.

PRODUCT DOESN'T PUMP?

- · Ensure pinch valve is inserted in housing.
- Ensure connector is snapped fully in place to fitment in pouch.
- Ensure pump is properly installed in unit.
- Clean pump thoroughly.

DOME POPS OFF?

- Clean thoroughly. Food residue could prevent a tight seal between dome and housing.
- · Ensure dome edges are flush with housing.

GENERAL SERVICE, REPAIR OR RETURNS

Before sending any item to Server Products for service, repair, or return, contact Server Products customer service to request a **Return Authorization Number**. Merchandise must be sent to Server Products with this number. Service is extremely prompt. Typically, units are repaired and ship out within 48 hours of receipt.

Merchandise being returned for credit must be in new and unused condition and not more than 90 days old and will be subject to a 20% restocking charge.

NEED HELP?

Server Products Inc.

3601 Pleasant Hill Road Richfield, WI 53076 USA

Chat with us!

spsales@server-products.com 262.628.5600 | 800.558.8722 Please be prepared with your **Model**, **P/N** and **Series** located on the lid or base of the unit.

Example:





SERIES ##X ##X